# LOST FOREST CABINS

## Table of contents

#### How to use this Guide

You can click on any section in the Table of Contents to jump directly to that part of the Guide. To move forward or back, just click on the arrows.



Arrival

Cabin Interior


Appliances Instructions

Indoor and Outdoor Rules

Indoor and Outdoor Activities

Local food, Wineries, Markets and Aventures

A Warm Thank you



## Welcomende

#### Our Journey to Lost Forest Cabins

Lost Forest Cabins was born from a dream, one rooted in simplicity, nature, and the quiet joy of sharing meaningful moments with loved ones through the simplest gifts life and the forest have to offer.

After a long search for a place to find peace and connection with nature, we discovered this beautiful stretch of forest and instantly knew it was something special.

Over time, we shaped it with care, preserving what was wild while creating a place where others could come to disconnect and reconnect.

Each cabin was thoughtfully designed to offer comfort, calm, and a touch of everyday magic. Soft lighting, natural textures, and small details created to make you feel cozy and truly at home.

The forest paths, the pond, the garden... each element was chosen to invite presence, peace, and connection.


We hope that during your stay, you feel cared for.

That you take in deep breaths, notice small joys, and make beautiful memories with the people who matter most.


Welcome and thank you for being part of this dream, It truly means the world to us!

With warmth,

The Lost Forest Team







## Ann.

You can click on any section to jump directly to that part. To move forward or back, just click on the arrows.




Gate Instructions

3 Access Points
Step-by-Step Instructions

Parking

Map





## Directions

Lost Forest Cabins is located deep within Sam Houston National Forest. Due to the remote nature of the property, please follow these instructions carefully.

#### From Houston/Dallas:


- 1. Take I-45 North/South towards Conroe.
- 2. Exit 102 for FM 1375 and continue west for approximately 8 miles.
- 3. Turn right on to FM 149 N and continue 0.8 miles
- 4. Turn right toward Grissom Rd and continue 0.6 miles
- 5. Look for Forest Service Road on your right, this is a gravel road. You will find the following sign. Turn here.




#### To reach Lost Forest Cabins, using Google Maps



We are located approximately 2.4 miles off the main paved road via a Forest Service gravel road. Please drive slowly and carefully.






### Gate Instructions


#### 3 Access Points


Step-by-Step Instructions

#### 1. Forest Road Lock

At the entrance to the forest road (before driving the 2.4-mile gravel path to the cabins), you'll encounter a metal gate BLUE combination lock.








You will receive the combination code via text/email 24 hours before check-in.

Open the gate using the code provided and re-lock it behind you to keep the area secure.


Drive 2.4 miles along the gravel road to reach the main property gate.

You will see this sign:










## Gate Instructions

#### 2. Main Property Gate (Keypad)

The next gate is equipped with a keypad access system.








#### 3. Cabin Door Lockbox

Each cabin has a lockbox located near the main entrance with the key inside.








You will receive the lockbox code along with your check-in instructions.

Open the lockbox, retrieve the key, and keep it safe during your stay.


Please return the key to the lockbox and scramble the code upon check-out.






## Parking

- ✓ Please Park only on the gravel pad designated for your cabin.
- ✓ Do not park on grass, trails, or forested areas.
- ✓ Each cabin allows up to 2 vehicles.
- ✓ For oversized vehicles or trailers, contact us ahead of time for guidance.







## 

#### Finding Your Way Around

To help you feel right at home, we've included a map of the property and its surrounding features. This will guide you to key areas such as your cabin, shared spaces, and amenities like the common area, the garden, pond, and fire pits.







## Cabin interior

#### High-Speed Wi-Fi Access

We understand that even in the heart of nature, staying connected matters. That's why our cabins are equipped with fast and reliable Wi-Fi (indoors and outdoors), perfect for streaming, working remotely, or simply keeping in touch with loved ones.

Please follow the instructions below to get online:

Network Name: LOST FOREST CABINS Password: gooutside

#### Connection Instructions:

Connect your device to the LOST FOREST CABINS network and enter the password exactly as shown, using all lowercase letters. You should be connected in seconds!

If you experience any connectivity issues, feel free to contact us for assistance.

Enjoy your stay both online and offline!





# Cabin interior

#### nterior Overview

Step Inside Your Forest Retreat

Welcome to your private woodland escape, a thoughtfully designed cabin that combines rustic charm with modern comfort.


Inside, you'll find a cozy and functional layout featuring two serene bedrooms, a full bathroom, a fully equipped kitchen and dining area, a welcoming living room, a laundry room for your convenience, and a spacious deck where nature becomes part of your everyday view.

Whether you're here to relax, reconnect, or explore, every corner of the cabin has been created to help you feel at home in the forest.











#### Emergency Items Location

For your safety and peace of mind, the following emergency items are available in the cabin:

Fire Extinguisher: Mounted on the living room wall.

Emergency Lantern: Located on the shelves in the first-floor bedroom.

First Aid Kit: Also placed on the shelves in the first-floor bedroom.

Please take a moment to familiarize yourself with these locations upon arrival.

#### Filtered & Safe Drinking Water

Your health and comfort are important to us. That's why all cabins are equipped with high-quality water filters to ensure the tap water is clean, fresh, and safe to drink.

Feel free to fill up your bottles or enjoy a glass straight from the kitchen faucet-no need to bring bottled water!

#### Shower Use & Comfort

We've designed the shower to offer you a relaxing and refreshing experience during your stay. To help you get the perfect temperature and water pressure, please note the simple


three-knob system:

Left knob – Controls the hot water

Center knob – Adjusts the water pressure

Right knob – Controls the cold water

Feel free to adjust both the hot and cold knobs to find your ideal temperature. Enjoy your shower!









#### Fully Equipped Kitchen

We want you to feel completely at home during your stay, starting with the kitchen. Whether you're preparing a full meal or enjoying a warm cup of tea, our thoughtfully stocked kitchen has everything you need for a smooth and enjoyable cooking experience.

#### Here's what you'll find:


- ✓ Full-size refrigerator
- ✓ Induction cooktop & induction-compatible cookware
- ✓ Microwave and convection oven
- ✓ Baking sheets
- ✓ Coffee maker and a dedicated coffee and tea station (with coffee, tea, and sugar)
- ✓ Electric kettle & toaster
- ✓ Blender
- ✓A full range of cooking utensils: spatula, slotted spoon, serving spoon, whisk, tongs, ladle, peeler, can opener, kitchen scissors, measuring cups, strainer, cutting board, knife set, potato masher, mixing bowl, grater
- ✓ Dinnerware for six, including plates, bowls, cutlery, cups and mugs
- ✓ Wine glasses & corkscrew
- ✓ Spices, salt and pepper
- ✓ Full-size sink with dish drying rack
- ✓ BBQ utensil set: tongs, spatula, grill fork, basting brush, grill brush, skewers
- ✓ Eco-friendly dish soap & basic cleaning supplies

#### Pots and pans have removable handles to save space. Here's how to use them properly:

- 1. Align the handle with the metal base
- 2. Press the button or lever until it clicks
- 3. Make sure it's securely attached before lifting
- 4. To remove, press the release button and pull gently



Everything is ready for you to enjoy home-cooked meals, casual snacks, or anything in between. Enjoy your meal, and happy cooking!





# Appliances instructions

The cabin is equipped with modern appliances to make your stay as comfortable as possible. Below you'll find simple, step-by-step instructions for each one.

Please follow these guidelines to ensure safe use and optimal performance.



Appliance: LG WashTower Laundry Center (Top Section)

#### How to Use:

- 1. Open the front door and load your clothes (do not overfill).
- 2. Add detergent and fabric softener to the designated compartments in the drawer.
- 3. Close the door and choose a wash cycle from the center panel.
- 4. Press Start/Pause to begin the wash.
- 5. Wait for the cycle to finish and the door to unlock.
- 6. Remove clothes promptly to prevent odors and wrinkles.




Appliance: LG WashTower Laundry Center (Bottom Section)


#### How to Use:

- 1. Clean the lint filter before each use.
- 2. Load damp clothes (avoid overloading).
- 3. Choose a drying cycle: Normal, Delicates, Quick, etc.
- 4. Press Start/Pause to begin drying.
- 5. Once complete, remove clothes promptly.
- 6. Clean the lint filter again if needed for best performance.

#### For full manual please visit:







# Appliances instructions



**Note:** This is an induction cooktop and only works with magnetic-base cookware (provided in the cabin).

#### How to Use:

- 1. Unlock the cooktop by pressing the lock button for 5 seconds.
- 2. Power on by placing cookware on the burner and tapping the power icon.
- 3. Select a burner by tapping its icon on the panel.
- 4. Set heat level using the +/- buttons or slider.
- 5. Turn off by tapping the power icon again. Wait until the residual heat indicator turns off before touching or cleaning.

Only use induction-compatible cookware.

#### For full manual please visit:





Appliance: Mr. Coffee 12-Cup Brewer

#### How to Use:


- 1. Fill the water reservoir (up to 12 cups).
- 2. Insert a paper filter and add ground coffee to the brew basket.
- 3. Close the lid and press ON.
- 4. Wait for the brewing to finish or use the auto-pause feature to pour early.

Turn off the machine after use. Discard the used filter and clean the pot.

#### For full manual please visit:







# Appliances instructions



Appliance: ZLINE Microwave + Convection Oven Combo

#### Microwave mode:

- 1. Open the door by pressing the button or pulling gently.
- 2. Place food inside using only microwave-safe containers.
- 3. Set the cooking time and power level via the touch panel.
- 4. Press Start and wait for the cycle to finish.

Do not use metal utensils or foil in microwave mode.

#### Convection Oven Mode (for baking):

- 1. Select "Convection" mode on the panel.
- 2. Preheat if needed (the display will indicate when ready).
- 3. Place food on a heat-safe tray or rack (not on the glass turntable).
- 4. Set temperature and time, then press Start.

Metal trays are safe in convection mode, but never in microwave mode. Baking sheets provided for your convenience.

#### For full manual please visit:



#### Heating and Air Conditioning

Thermostat Remote: Mounted on the main wall upstairs.

- ✓ Use Cool, Heat, or Auto modes to control cabin temperature.
- ✓ Adjust fan speed and temperature as needed for comfort.

#### We hope this guide makes it easy to enjoy all the features the cabin has to offer.


Whether you're doing a quick load of laundry, preparing a home-cooked meal, or just brewing a fresh cup of coffee, these appliances are here to help make your stay more comfortable. If you have any questions or run into any issues, don't hesitate to reach out, we're happy to help.

Enjoy your stay and make yourself at home!



Appliances Instructions

Table Of Contents



Welcome to **Lost Forest Cabins**, your peaceful retreat in the heart of Sam Houston National Forest. To help ensure a safe, respectful, and relaxing experience for all guests and to preserve the beauty of the forest, please take a moment to review the following Indoor and Outdoor Rules.

By staying with us, you acknowledge your agreement to these policies.

Your cooperation is truly appreciated!

#### Check-In & Check-Out

Check-in: From 3:00 PM

Check-out: By 12:00 PM (noon)

Early check-in/late check-out may be requested and is subject to availability and added fee.

#### 7 Indoor Rules

**Bunk Bed Safety:** If the property includes bunk beds, you acknowledge and accept the potential risks associated with their use, especially for children. By staying at the property, you agree to supervise children at all times when using the bunk beds and to ensure they follow all safety instructions.

#### Before checking out, please:

- ✓ Ensure cooktop and appliances are turned off.
- ✓ Confirm campfires are fully extinguished.
- ✓ Turn off all lights.
- Close all windows and doors.
- ✓ Leave the keys in the lockbox.

#### Cleaning Expectations

- ✓ Wash all dishes before you leave.
  - You may leave them to dry on the rack or return them to where you found them.
- ✓ Place used towels and linens on the floor of the laundry room.
- ✓ Empty the refrigerator and do not leave any food behind.

#### Trash Disposal

- ✓ Bag all trash and place it in the **outdoor dumpster** located by the gate.
- ✓ Do not leave food or trash outside as it attracts wildlife.
- ✓ Please use the compost bin in the kitchen for all your food waste.





Table Of Contents



#### 7 Indoor Rules

#### Fire Safety System

- ✓ No candles, incense, smoking, or open flames are allowed inside the cabin.
- ✓ Cabins are equipped with automatic fire sprinkler systems that activate with heat or flames.
- ✓ Indoor smoke (even from cooking) can trigger alarms or sprinklers, please ventilate properly.

#### Quiet Hours

**10:00 PM to 7:00 AM.** Please avoid loud music, parties, or disruptive behavior during these hours to preserve the serenity of the forest.

#### COutdoor Rules

#### Access & Parking

- ✓ Our property is accessed via a 2.4-mile Forest Service Road, open only to street-legal vehicles.
- ✓ If you're bringing other vehicle types (e.g. ATVs or dirt bikes), please check Sam Houston National Forest regulations for sticker or permit requirements.
- ✓ Parking on the Forest Service Road is strictly prohibited.

#### Pet Policy

- ✓ Pets are welcome only in designated pet-friendly cabins (max 2)
- ✓ Always leash pets outdoors and clean up after them.
- ✓ Pet-related damage may result in added charges.

#### Pond Safety


- ✓ No swimming in the pond.
- ✓ Children must be **supervised by an adult** near water.
- ✓ Kayaks and paddleboards are used at your own risk, and life jackets are required.


#### Fishing

- ✓ Fishing is allowed on-site and in nearby lakes.
- ✓ Catch-and-release only in our private pond.

For nearby fishing guidelines:







#### COutdoor Rules

#### Hunting, Firearms & Fireworks

- ✓ Hunting is strictly prohibited on Lost Forest Cabins property.
- ✓ Open carry firearms are not permitted on-site.
- ✓ Fireworks are not allowed under any circumstances.
- ✓ Some nearby areas allow seasonal hunting.

  Wear high-visibility clothing and check dates via:



#### Outdoor Fire Safety

- Campfires only in designated fire pits.
- ✓ Fires must be attended at all times and fully extinguished after u
- ✓ Smoking and open flames are **not permitted** on decks.

#### Wildlife Etiquette

- ✓ Do not feed or approach wildlife.
- ✓ Feel free to enjoy birdwatching.
  You might spot bald eagles or the red-cockaded woodpecker!

#### Equestrian Access

- ✓ Horses are welcome on designated forest trails.
- ✓ A negative Coggins Test must be carried at all times.
- ✓ Horse trailers may be parked in designated areas.


#### Nature Sounds (Don't Panic!)

Expect some unusual forest sounds. They're perfectly normal:

- ✓ Wind in trees may sound like whispers.
- ✓ Cracking branches usually deer or raccoons.
- ✓ Owl hoots and bird calls common at night.
- ✓ Frogs and insects surprisingly loud after dark.
- ✓ Rustling bushes often small animals like armadillos or squirrels.



Table Of Contents



#### COutdoor Rules

#### Sustainability Guidelines

Help us protect the forest:

- ✓ Minimize disposable waste, we provide reusable kitchenware and supplies.
- ✓ Do not leave food, wrappers, or personal items outside to avoid attracting wildlife.
- ✓ Use compost bin whenever possible.

#### Weather, Energy & Water Conservation

- ✓ During storms, avoid trees and open water; follow emergency guidelines.
- ✓ Turn off lights and water when not in use to conserve resources and protect the environment.

#### Off-Highway Vehicles (OHVs)

- ✓ OHVs may be used only on designated trails in the National Forest with a valid Texas OHV decal.
- ✓ OHV use is not allowed on Lost Forest Cabins property.

Information



Recreation.gov

Buy Decal



Texas State Parks

#### Trail Info

✓ Explore 260+ miles of scenic trails in Sam Houston National Forest.

Maps




Trail Pass Required



#### Thank You for Being a Responsible Guest!


Your respect for the property, the land, and fellow guests helps make Lost Forest Cabins a truly special place. We appreciate your care in following these indoor and outdoor guidelines, and we're always here if you need anything during your stay.

Enjoy the quiet, the stars, and the magic of the forest.



Indoor/Outdoor Rules

Table Of Contents



## hdoor and Outdoor Activities

#### 7 Indoor Activities

When the weather calls for cozy moments or quiet afternoons, your cabin becomes a warm and inviting haven. Here are some of our favorite ways to enjoy indoor time:

- ✓ Books and Magazines: Browse a curated selection of fiction, non-fiction, and nature reads.
- ✓ Board Games and Playing Cards: Unplug and enjoy some classic fun.
- ✓ Coffee Time: Brew a cup, sit back, and enjoy the peaceful views.
- ✓ Cooking or Baking: Use the fully stocked kitchen to try a new recipe or make a comfort dish.
- ✓ Journaling or Sketching: A great way to reflect or capture inspiration.
- ✓ Mindful Moments: Take time for meditation, gentle stretching, or quiet breathing.
- ✓ Music and Podcasts: Bring your favorite playlists or stories.
- ✓ Rainy-Day Movie Night: Download films ahead of time and enjoy a quiet evening.
- ✓ Nature Reading and Field Guides: Learn more about the wildlife, plants, and trees that surround you.


#### COutdoor Activities

The property offers over 38 acres of natural beauty, with curated spaces for rest, recreation, and discovery. Whether you're seeking adventure or quiet observation, the outdoors at Lost Forest Cabins is here for you.

- ✓ 38 Acres of Private Forest: Explore the woods at your own pace.
- ✓ Private Deck: Ideal for reading, stretching, birdwatching, or stargazing.
- ✓ Charcoal Grill: Prepare a meal outdoors and dine al fresco.
- ✓ Common Area with Pergola: A shaded spot to relax or socialize.
- ✓ Picnic Tables: Enjoy meals under the trees.
- ✓ Kayaking and Paddleboarding: Available for use on the pond at your own risk (life jackets required).
- ✓ Fishing: Catch-and-release only in the pond; bring your gear and unwind.
- ✓ Walking Trails: Meander through nature and reconnect with your surroundings.
- ✓ Garden (½ Acre): Discover medicinal plants, herbs, fruits, and vegetables depending on the season.
- ✓ Wildlife Viewing Area: Watch for deer, birds, and other native species throughout the day.

At Lost Forest Cabins, we invite you to embrace the rhythms of the forest and the joy of slowing down. Whether you spend your stay exploring every path or watching the clouds from the porch, we hope you leave feeling restored and reconnected.

Let nature do what it does best-remind you of what really matters. We're glad you're here.









#### Birding, Foraging & Wildlife

#### Birding in Texas

One of the most cosmopolitan outdoor activities



tpwd.texas.gov/huntwild/wild/birding

#### Foraging in Texas

Trees – edible & medicinal

foragingtexas.com

#### Agape Farms

Meet the herd – bovine, ovine, camelid, poultry, equine & exotics

18913 Bethel Road, Richards, TX 77873

agapefarms.com

#### Saint Francis Wolf Sanctuary

Non-releasable wolves and wolfdogs tours


6731 Pavlock Rd, Navasota, TX 77868


saintfranciswolfsanctuary.org

#### Lake Conroe

Boating, fishing, entertainment, live music & more

lakeconroe.com





Markets, Coffee, Food & More

BAR-A-BBQ



21149 Eva St, Montgomery, TX 77356

#### Old Montgomery Steakhouse

204 McCown St, Montgomery, TX 77356

oldmontgomerysteakhousetx.com

#### Phil's Road House & Grill

14075 Liberty St, Montgomery, TX 77316

philsroadhouse.com

#### Montgomery Burger Fresh

14409 Liberty St, Montgomery, TX 77356


@montgomeryburgerfresh


#### Meadow to Market

Bouquets, sweet treats, charcuterie boards, garlands and unique gifts

20823 FM 2854 Rd, Montgomery, TX 77316

meadowtomarket.com





#### Markets, Coffee, Food & More

#### Montgomery Farmers Market (Saturdays)

Naturally-oriented farmers, ranchers, and food makers from the North Houston region

19785 Hwy 105 W, Montgomery, TX 77356



montgomeryfarmersmarket.com

#### Wilderlove Coffee

A dreamy coffee trailer on the outskirts of Montgomery

20823 FM 2854 Rd, Montgomery, TX 77316

wilderlovecoffee.com

#### The Cozy Grape

Wine Bar, Bistro, and Ale House in Downtown Montgomery

14340 Liberty St, Montgomery, TX 77356


cozygrape.com


#### Slice of Amish

Wisconsin Cheese and smoked meat

401 College St, Ste 170, Montgomery, TX 77356

sliceofamish.com





#### FEquestrian Trails & Centers

#### Richards-Raven Equestrian Trail

1773 FM 1791, Richards, TX 77873



#### Banshee Ranch

Equestrian Center

14800 Lake Mt Pleasant Rd, Montgomery, TX 77356

bansheeranch.com

#### & Wineries & Vineyards

Embark on the Texas Bluebonnet Wine Trail

#### West Sandy Creek Winery

One of the largest vineyards in the Texas Gulf Coast region

1773 FM 1791, Richards, TX 77873


wscwinery.com


#### Golden Oak Micro Cellar

Home to ~600 nurtured vines, including Blanc Du Bois, Syrah, Merlot, Camminare Noir

1124 Jones Rd, New Waverly, TX 77358

goldenoakmicrocellar.com





#### & Wineries & Vineyards

Embark on the Texas Bluebonnet Wine Trail

#### Bernhardt Winery

Weekend lawn concerts, live music, themed festivals, and more

9043 County Rd 204, Plantersville, TX 77363



bernhardtwinery.com

#### Teysha Vineyard

Tucked among the tall East Texas pine trees

577 Dodge-Oakhurst Rd, Huntsville, TX 77320

teyshavineyard.com

#### Threshold Vineyards

Located in the Brazos Valley, near the Brazos River

14615 County Rd 318, Navasota, TX 77868


thresholdvineyards.com

#### Texas Bluebonnet Wine Trail

Explore a scenic trail of local wineries and vineyards, perfect for spring and fall visits

texasbluebonnetwinetrail.com





#### Festivals

March-April / October-November

#### Texas Renaissance Festival

A spectacle that transports visitors to an era of chivalry, merriment, and enchantment

21778 Farm to Market 1774 Todd Mission, TX 77363




#### P-6 Farms

Easter and Fall Festivals with family-friendly fun, rides, games, and seasonal treats

9963 Pooles Rd, Montgomery, TX 77356

p-6farms.com





# AWall LOST FOREST Thankyou

We're truly grateful that you chose Lost Forest Cabins for your time away. Whether you came seeking rest, adventure, or simply a pause from the everyday, we hope this place brought you comfort, connection, and a sense of peace.

Each stay is deeply meaningful to us, not just because it supports our dream, but because it gives us the opportunity to share something real with you: a space rooted in nature, simplicity, and care.

If you enjoyed your experience, it would mean so much to us if you left a review on Google.

Your kind words help other travelers discover this little sanctuary and allow our small, family-run project to grow gently and sustainably.

Every review truly makes a difference.

We hope you leave with special memories and a bit of forest magic in your heart. You're always welcome here.

With gratitude,

#### The Lost Forest Team

#### Stay in Touch.

- ( lostforestcabins
- (Main hello@lostforestcabins.com
- (f) Lost Forest Cabins
- ©+1 (936) 693-5788



lostforestcabins.com




Table Of Contents